

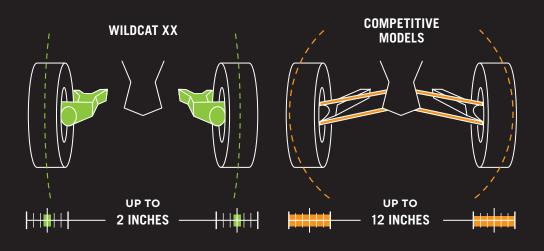






GRAB EVERY TURN

A better ride starts up front, with Unequal Length Front A-Arms that adjust tire camber to grab more of the ground to stabilize you through every white-knuckle corner. You'll never hesitate at another hairpin turn again.



TRACK WIDTH CHANGE

Track width change occurs when your wheels move too much side to side, robbing you of stability, pushing you off course and requiring constant steering corrections. XX's trailing arm creates 80% less track width change in the rear for a smoother ride.





FOR BETTER CORNERING

Wildcat XX features Lower-Arm-Mounted Shocks, giving the vehicle a lower center of gravity and better cornering than side-by-sides that mount the shocks to the upper arm.







FRONT AND REAR SWAY BARS

LESS BODY ROLL, MORE STABILITY

Get minimal body roll and tires that stay locked to the terrain through turns.



ELECTRONIC POWER STEERING

EASIER THAN EVER TO TAKE CONTROL

Tackle any ride on any terrain without taking a toll on yourself.

THE POWER TO

CLIMB, CORNER

AND FLAT-OUT FLY

A ride that conquers everything from ruts to ravines is one thing.

The power to get there and take each challenge head on is another.

We didn't sacrifice an ounce of muscle or toughness on Wildcat™ XX.

125HP 998cc



NATURALLY ASPIRATED EFI ENGINE



TEAM REAR TRANSAXLE AND FRONT GEAR CASE



HIGH AND LOW GEAR SETTINGS FOR CHANGING TERRAIN



2WD/4WD WITH 4WD LOCK





MADE TO LAST

If you're thinking of taking it easy on Wildcat XX — don't. We doubled down on unstoppably tough, tested components, and made XX easier to service than any other side-by-side. Wildcat XX is built in Thief River Falls, MN — and designed to take you anywhere. And we stand behind it with a 6-month warranty.





EASY TO SERVICE

Toolless Bed Removal for Powertrain Access

Removable Rear Bottom Skid Lets You Service Transaxle and Engine

Access the Front Gear
Case Through a Removable
Front Steel Skid Plate



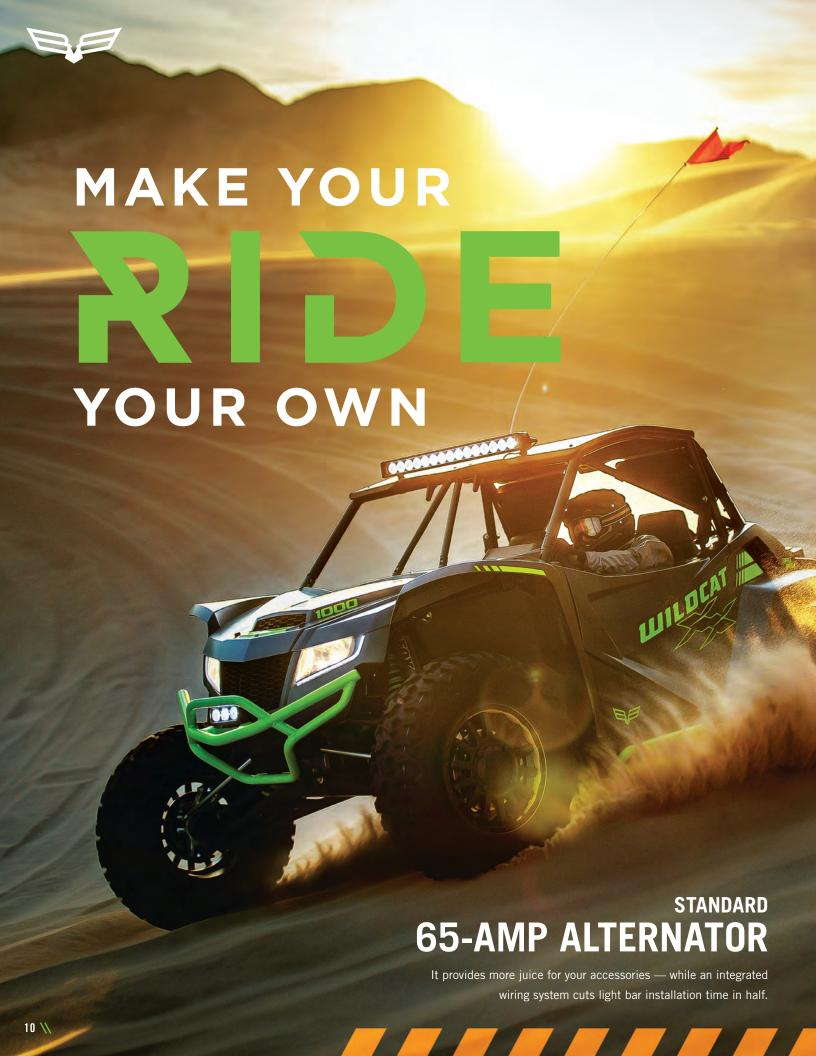
There's more to a great ride than suspension, shocks and precision engineering. It takes a lot of little things — which is why every inch of Wildcat™ XX is designed with the driver in mind.

ERGONOMICALLY DESIGNED, CUSTOMIZABLE DASH











SIDE MIRROR



DELUXE BIMINI TOP



BED STORAGE NET



SOFT REAR WINDOW



FULL WINDSHIELD




DOOR STORAGE CASE



ROCK SLIDERS



36-INCH LIGHT BAR



SHOULDER BAG



WHIP FLAG

OVER 30

CUSTOM-BUILT ACCESSORIES

Customize Wildcat™ XX with an arsenal of custom factory-built accessories.

See the full line at TextronOffRoad.com.



KICKER SSV AUDIO SYSTEM



REARVIEW MIRROR




HALF WINDSHIELD



SOFT HEADACHE NET



TRAILERABLE COVER



TRAILSIDE KIT




ROPS STORAGE CASE



TUBULAR BUMPER



ALUMINUM ROOF



HARD REAR WINDOW



FNGINE & DRIVETRAIN

ENGINE & DRIVETRAIN	
BATTERY	Single 12V Starter
ENGINE TYPE	Liquid-Cooled, 4-Stroke Inline Triple Cylinder Dual Overhead Cam, Gas Engine
HORSEPOWER	125HP
DISPLACEMENT	998cc
DRIVETRAIN	CVT
DRIVE SYSTEM	Electric 2/4WD with 4WD Lock
FUEL SYSTEM	Electronic Fuel Injection
GEAR SELECTION	TEAM Rapid Response Clutches (H,L,N,R,P)
FRONT DIFFERENTIAL	Front Locking Differential with Electrical Actuator
REAR DIFFERENTIAL	Rear Transaxle
PERFORMANCE	

PERFURIMANCE

TOTAL CAPACITY	730 lb (331.1 kg)
BED LOAD CAPACITY	300 lb (136.1 kg)

STEERING & SUSPENSION

STEERING	Rack & Pinion w/ Electronic Power Steering, Tilt Steering Wheel with Sport Design
FRONT SUSPENSION	Double A-Arm with 18 in (45.7 cm) Travel
REAR SUSPENSION	Trailing Arm with 18 in (45.7 cm) Travel
SHOCK ABSORBERS	FOX 2.5 PODIUM QS3 with Compression Adjustment (Front) FOX 2.5 PODIUM QS3 with Compression Adjustment and Bottom-Out Control (Rear)
BRAKE SYSTEM	Dual Piston Front Calipers and Single Piston Rear Calipers
PARKING BRAKE	Park in Transmission
TIRES	30 x 10 x 15 in CST Behemoth Tires (Front & Rear)
WHEELS	15 in Aluminum KMC Wheels

ELECTRICAI

ALTERNATOR (ELECTRICAL CHARGING SYSTEM)	470 Watt Stator and 65-Amp Alternator
ACCESSORY CONNECTION SYSTEM	Pre-Wired Connections for up to 8 Accessories (4 Switch & 4 Key-On)

DIMENSIONS

OVERALL LENGTH	136 in (345.4 cm)
OVERALL WIDTH	64 in (162.6 cm)
OVERALL HEIGHT	67.5 in (171.5 cm) (w/o Roof) 68 in (172.7 cm) (w/ Roof)
OVERALL WEIGHT	1,816 lb (823.7 kg) (Dry) 1,868 lb (847.3 kg) (Curb)
WHEELBASE	95 in (241.3 cm)
FUEL CAPACITY	10 gal (37.9 L)
GROUND CLEARANCE	14 in (35.6 cm)
GLOVE BOX CAPACITY	4 gal (15.1 L)
BED DIMENSIONS (L X W X H)	34 x 32 x 9 in (86.4 x 81.3 x 22.9 cm)

COLOR OPTIONS & FRAME

FRAME	Structurally Welded High Strength Steel
STANDARD COLORS	Lime Green, Satin Charcoal Metallic
OPTIONAL COLOR*	Horizon Blue

OPTIONAL COLOR*	Horizon Blue
FEATURES	
INSTRUMENTATION	Dual Screen LCD Gauge with Seatbelt Indicator, High Beam Indicator, Oil Pressure Indicator, Coolant Temp. Warning Light, Check Engine Light, Engine Hour Meter, Odometer & Trip Meter, Clock, Gear Position, Diagnostics
LIGHTING	Low/High Beam Halogen Headlights with LED Accent
SEATING	Stitched, Two-Tone, Contoured Bucket Seats
STORAGE COMPONENTS	Cargo Bed, Glove Box, Cup Holders (2)
SAFETY	3-Point Seat Belts (4-Point and Click-6 Ready), Seat Belt Rev Limiter, Standard Full Doors, Race-Inspired ROPS with Front and Rear Intrusion Bars, 2 Passenger Grab Handles, Headlights, Brake Lights

WARRANTY

WARRANTY 6 months





